### Revenue Percentage Increase/Decrease

	2011	2012		YTD	2011 YTD	2012 YTD
	Monthly		% Increase/	% Increase/		
	Revenue	Revenue	Decrease	Decrease		
January	\$3,710.24	\$7,508.44	102%	102%	\$3,710.24	\$7,508.44
February	\$9,838.03	\$6,529.04	-34%	4%	\$13,548.27	\$14,037.48
March	\$12,203.95	\$14,826.06	21%	12%	\$25,752.22	\$28,863.54
April	\$8,526.23	\$5,943.66	-30%	2%	\$34,278.45	\$34,807.20
May	\$6,053.14	\$6,475.98	7%	2%	\$40,331.59	\$41,283.18
June	\$41,824.89	\$41,890.01	0.2%	1%	\$82,156.48	\$83,173.19
July	\$12,942.54	\$16,807.58	29.9%	5%	\$95,099.02	\$99,980.77
August	\$7,051.28	\$8,182.91	16.0%	6%	\$102,150.30	\$108,163.68
September	\$8,297.86	\$10,791.46	30.1%	8%	\$110,448.16	\$118,955.14
October	\$8,330.22	\$0.00			\$118,778.38	
November	\$15,049.70	\$0.00			\$133,828.08	
<u>December</u>	\$9,466.44	\$0.00			\$143,294.52	
TOTAL	\$143,294.52	\$118,955.14				

#### Pickens County

### Planning & Development Department 1266 East Church Street Suite 136 Jas

Jasper, GA 30143

October 2, 2012

Honorable Robert Jones Commissioner – Pickens County 1266 East Church Street Suite 188 Jasper, Georgia 30143

RE: September Activity

Commissioner Jones:

Listed below is the permit activity and revenue production of the Pickens County Planning and Development Office for the month of September in the year 2012.

A.	16	Building Permits \$2,415.06	
	1	3 Site Built Homes	
	2	<ol> <li>Mobile Homes</li> </ol>	
	3	12 Miscellaneous	
	4	0 Commercial	
	5	0 Renewals	
В.	2	Access/Encroachment	\$100.00
C.	5	Business License	\$375.00
D.	36	Business License Renewals	\$2,410.00
E.	0	Business License Transfers	\$0.00
F.	1	Construction & Demolition Landfill Renewal	\$2,000.00
G.	4	Certificate of Occupancy	\$1,160.80
H.	3	Copies/Open Records	\$5.60
I.	0	D.O.T Maps	\$0.00
J.	0	Final Plat Approval	\$0.00
K.	0	Fine Fee	\$0.00
L.	0	ICC Books	\$0.00
M.	1	Inert Landfill Permit Renewal	\$2,000.00
N.	O	Land Development Books	\$0.00
L.	0	Land Disturbing Permits	\$0.00
O.	0	NPDES Phase II Fees	\$0.00
P.	0	Preliminary Plat Approval	\$0.00
Q.	0	Pre-Move Mobile Home Inspection & Mileage	\$0.00
R.	8	Reinspection Fees	\$325.00
S.	0	Rezone Application	\$0.00
T.	0	Sign Permit	\$0.00
U.	0	Comprehensive Plan Book	\$0.00
V.	0	Cellular Tower Application	\$0.00
W.	0	Cellular Tower Permit	\$0.00
X.	0	Cellular Tower CoLocate	\$0.00
Y.	O	Refunds-Building Permits	\$0.00
Z.	0	Refunds-Business License	\$0.00
AA	0	Variance Request	\$0.00

76 Total (1) Total number of permits issued in 2012:

260

\$10,791.46

(2) Number of permits utilized for mobile homes in 2012:

(3) Seven point ninety-six hundredths (7,96) percent of building permits utilized for mobile homes to date in year 2012.

(4) Total revenue generated in year 2012: \$118,955.14

If you should have any questions or we can provide any additional information, please do not hesitate to contact us.

Respectfully,

Joseph C. Low

Director - Planning and Development

C: Faye Harvey, Director of Finance/Internal Auditor Pickens County Planning Commission

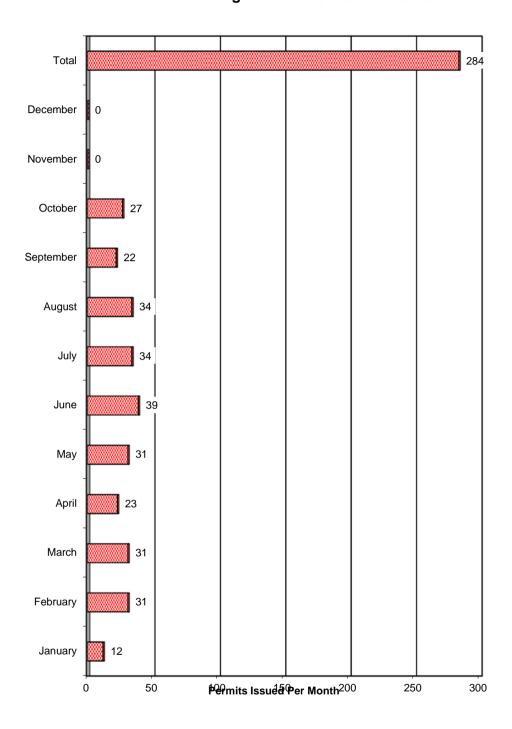
Months	Monthly	Percentage		Houses		Mobile Homes	á	re-Move Mobile Home Inspection & Mileage		Miscellaneous		Commercial		Permit Renewais	ICC Books	Access/Encross	ч	Business Licenses		Business Licenses Renewals	Business Licenses Refunds	Certificate of Occupancy	Comprehensive Plan Book	D.O. T. /County Maps	Final Plat Approval	Fines	inert or C& D Landfill Permit & Renewal	Land Development Books	Land Disturbing Permit	Miscellaneous /	D)	NPDES Phase II Fees
	Building	of Permits	#	Revenue	#	Revenue	#	Revenue	#	Revenue	#	Revenue	#	Revenue	# Revenue	# Rev	enue #	Revenue	#	Revenue	# Revenue	# Revenue		# Revenue	# Revenue	# Revenue	# Revenue	# Revenue	# Revenue	# Rever	nue #	Revenue
	Permits	Mobile Homes																														
January	13	15.389	3	\$1,708.47	2	\$384.48	0	\$0.00	7	\$598.04	0	\$0.00	1	\$100.00	\$0.00	1 \$2	5.00 16	\$1,200.00	9	\$662.50	\$0.00	6 \$900.00	0 \$0.00	0 \$0.00	1 \$382.95	0 \$0.00	0 \$0.00	0	1 \$633.00	0 \$0.	.00 1	\$50.00
February	16	17.249	3	\$1,412.04	3	\$456.72	2	\$220.00	6	\$333.02	0	\$0.00	2	\$200.00	\$0.00	2 \$7	5.00 14	\$1,050.00	5	\$412.50	\$0.00	8 \$1,655.45	0 \$0.00	0 \$0.00	0 \$0.00	0 \$0.00	0 \$0.00	0 \$0.00	0 \$0.00	2 \$8.	.75 0	\$0.00
March	32	11.489	2	\$1.047.24	. 2	\$364.80	5	\$500.00	20	\$2,182.52	1	\$1.120.00	2	\$150.00	\$0.00	1 S.F	0.00 9	\$675.00	3	\$247.50	\$0.00	10 \$2,223.20	0 \$0.00	0 \$0.00	0 \$0.00	0 \$0.00	0 \$0.00	0 \$0.00	1 \$118.80	1 \$4	50 1	\$592.50
April	17	10.269		\$781.92		\$147.84	2										0.00 15			\$307.50		10 \$1,925.50								6 \$26.		
Mav	35	9.73%	3	\$1,319,58	3	\$356.88	3	\$435.00	23	\$1.859.08	1	\$72.00	2	\$176.80	\$0.00	3 \$7	5.00 7			\$910.00		4 \$956.04					0 \$0.00	0 \$0.00	0 \$0.00	2 \$1.	.10 0	\$0.00
June	35	8.789	2	\$1,114,44	. 2	\$426.24	0	\$0.00	27	\$4.148.68	0									\$26.100.00	\$0.00	11 \$3,252.85	0 \$0.00	0 \$0.00	0 \$0.00	0 \$0.00	0 \$0.00	0 \$0.00	1 \$1.870.00			
July	35	8.749		\$1.807.41	3	\$494.52	1	-		\$2,777.30	0	\$0.00								\$7,957.50		7 \$1,653.75						0 \$0.00				\$60.80
August	27	8.109		\$1,066.71	1	\$128.52	2			\$1,834.85		\$0.00					0.00 11					4 \$482.50										\$0.00
September		7.96%		\$1,475,22		\$231.84	0	\$0.00			0	\$0.00								\$2,410.00		4 \$1,160.80					2 \$4.000.00					\$0.00
	16	7.907	, 3	91,473.22	Ħ	ψ231.04	J	\$0.00	12	Ψ, 08.00	- 5	\$0.00	Ü	Ψ0.00	\$0.00	2 310	0.00 5	ψ3/3.00	30	92,710.00	5 \$0.00	Ψ1,100.80	0 90.00	\$0.00	\$0.00	30.00	Σ ψ4,000.00	\$0.00	\$0.00	J \$5.	.00 0	90.00
October	0																															
November	0																															
December Total	226	7.969		\$11,733,03	18	\$2,991.84	15	\$1,668,83	149	\$15,352,39		\$1.192.00		\$1.840.60			25.00 99	\$5.841.25	561	\$41,272.50	1	64 \$14.210.09			1 \$382.95	0 \$0.00	2 \$4,000,00		3 \$2,621.80			\$787.30

Year-to-Date Permits	Month	#	Revenues
13	January	13	\$2,790.99
29	February	16	\$2,401.78
61	March	32	\$4,864.56
78	April	17	\$1,940.66
113	May	35	\$3,784.34
148	June	35	\$6,073.36
183	July	35	\$5,609.03
210	August	27	\$3,230.08
226	September	16	\$2,415.06
	October	0	\$0.00
	November	0	\$0.00
	December	0	\$0.00
226		226	\$33,109,86

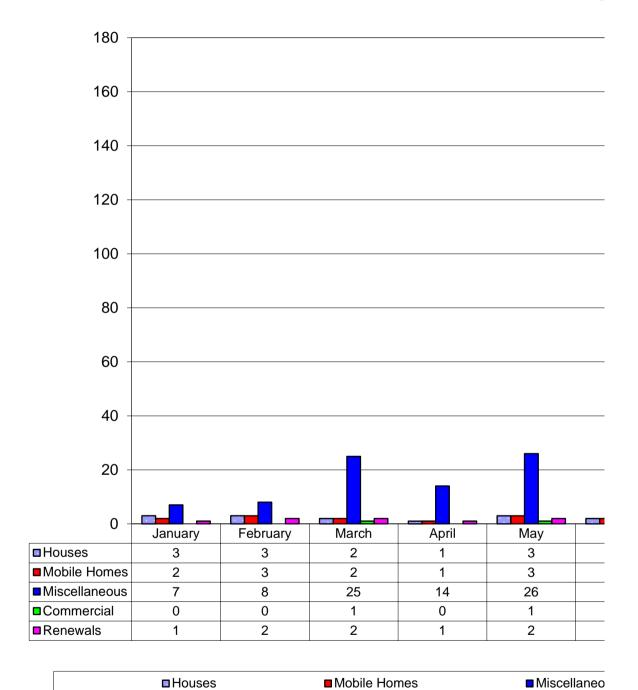
																	_	
Preliminary Plat Approval		Reinspection Fees		Rezone/Conditional Use		Sign Permit		Tower Application		Tower Permit		Tower Colocate		Variance Request		Refunds		Grand Total
Revenue	#	Revenue	#	Revenue	#	Revenue	#	Revenue	#	Revenue	#	Revenue	#	Revenue	#	Revenue	#	Revenue
							Ť											
\$0.00	1	\$50.00	3	\$750.00	1	\$64.00	0	\$0.00	0	\$0.00	0	\$0.00	0	\$0.00	0	\$0.00	53	\$7,508.44
\$0.00	8	\$337.50	1	\$150.00	3	\$287.30	0	\$0.00		\$0.00	0	\$0.00	0	\$0.00	(1)	(\$69.24)	58	\$6,529.04
\$0.00	15	\$1,075.00	0	\$0.00	0	\$0.00	0	\$0.00	1	\$2,625.00	4	\$2,000.00	0	\$0.00	(1)	(\$150.00)	77	\$14,826.06
\$0.00	7	\$950.00	0	\$0.00	4	\$312.00	0	\$0.00	0	\$0.00	0	\$0.00	0	\$0.00	0	\$0.00	63	\$5,943.66
\$0.00	1	\$50.00	0	\$0.00	1	\$192.00	0	\$0.00	0	\$0.00	0	\$0.00	0	\$0.00	(1)	(\$50.00)	65	\$6,475.98
\$0.00	2	\$125.00	5	\$3,750.00	3	\$288.00	0	\$0.00	0	\$0.00	0	\$0.00	0	\$0.00	0	\$0.00	423	\$41,890.01
\$0.00	6	\$275.00	0	\$0.00	1	\$48.00	0	\$0.00	0	\$0.00	0	\$0.00	0	\$0.00	0	\$0.00	179	\$16,807.58
\$0.00	7	\$300.00	1	\$150.00	1	\$192.00	0	\$0.00	0	\$0.00	1	\$500.00	0	\$0.00	0	\$0.00	94	\$8,182.91
\$0.00	8	\$325.00	0	\$0.00	0	\$0.00	0	\$0.00	0	\$0.00	0	\$0.00	0	\$0.00	0	\$0.00	76	\$10,791.46
												-					0	\$0.00
																	0	\$0.00
																	0	\$0.00
\$0.00	55	\$3,487.50	10	\$4,800.00	14	\$1,383.30	0	\$0.00	1	\$2,625.00	5	\$2,500.00	0	\$0.00	(3)	(\$269.24)	1088	\$118,955.14

1088 \$118,955.14

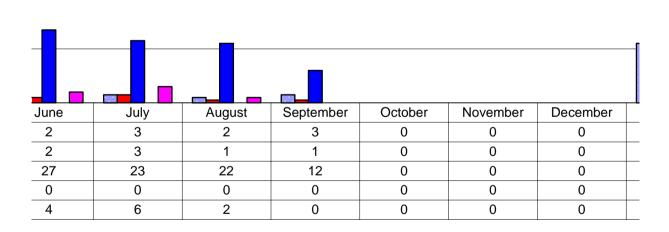
#### **Building Permits Issued for Year 2011**



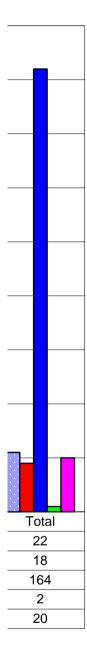
#### **Building**



#### J Permits Issued for 2012



ous	■Renewals
-----	-----------



# **Building Permits**

Month	Houses	Mobile Homes	Miscellaneous
January	3	2	7
February	3	3	8
March	2	2	25
April	1	1	14
May	3	3	26
June	2	2	27
July	3	3	23
August	2	1	22
September	3	1	12
October	0	0	0
November	0	0	0
December	0	0	0
Total	22	18	164

**Building Permits** 

Month	Houses	Mobile Homes	Miscellaneous
January	0	0	9
February	2	2	20
March	3	4	20
April	4	0	13
May	1	3	24
June	3	5	16
July	7	4	17
August	2	3	22
September	4	2	4
October	3	0	13
November	3	1	14
December	5	5	6
Total	37	29	178

**Building Permits** 

Month	Houses	Mobile Homes	Miscellaneous
January	2	1	4
February	2	0	13
March	1	5	21
April	4	4	15
May	2	3	10
June	3	3	13
July	1	2	15
August	1	1	9
September	4	3	13
October	4	2	15
November	3	1	10
December	0	3	5
Total	27	28	143

**Building Permits** 

Month	Houses	Mobile Homes	Miscellaneous
January	1	3	16
February	2	2	12
March	5	3	21
April	5	2	14
May	4	1	15
June	5	0	23
July	2	3	23
August	5	2	13
September	2	1	13
October	2	3	14
November	1	0	10
December	2	4	10
Total	36	24	184

## ; 2012

Commercial	Renewals	Total Monthly	YTDMonthly	7
0	1	13	13	
0	2	16	29	
1	2	32	61	
0	1	17	78	
1	2	35	113	
0	4	35	148	
0	6	35	183	
0	2	27	210	
0	0	16	226	
0	0	0		
0	0	0		
0	0	0		
2	20	226		

; 2011

Commercial	Renewals	Total Monthly	YTDMonth	Alland
1	2	12	12	
1	4	29	41	
0	3	30	71	
0	6	23	94	
0	0	28	122	
1	11	36	158	
0	4	32	190	
1	4	32	222	
1	11	22	244	
0	10	26	270	
0	2	20	290	
2	5	23	313	
7	62	313		•

Commercial	Renewals	Total	
1	6	14	14
0	6	21	35
0	12	39	74
0	9	32	106
0	4	19	125
0	8	27	152
0	6	24	176
0	4	15	191
0	12	32	223
0	8	29	252
1	5	20	272
0	4	12	284
2	84	284	

Commercial	Renewals	Total	
0	4	24	
0	10	26	
0	8	37	
1	8	30	
0	2	22	
0	13	41	
0	10	38	
0	2	22	
0	9	25	
2	8	29	
0	3	14	
0	7	23	
3	84	331	